#### Batterv Battery Safety & Abuse Safetv Consulting Inc. **Tolerance Test Procedures** for Electric and Hybrid Electric Vehicles -Comparison and Analysis of Published **Test Methods** Daniel H. Doughty, Ph.D. Battery Safety Consulting, Inc. Albuquerque, New Mexico, USA dhdoughty@batterysafety.net 505-514-1717

#### Li Ion Security Seminar CNRS, Paris, France



#### Outline

- Importance of battery safety.
  - Goals of test programs.
  - Safety and Abuse Tolerance Testing vs. "Field Failure".
- Types of safety and abuse tolerance tests that are appropriate for energy storage devices.
  - Organizations that are developing standards.
- Approach to Test Method development.
  - "Pass/Fail" vs. "Characterization Tests"
- Comparison of Test Methods.
- Internal Short Circuit Tests under Development.
- Failure Propagation Test.
- Summary.

#### Safety and Abuse Testing of Batteries is of Central Importance

- Safety, along with cost and life, is a continuing concern.
  - The safety of large cells and large capacity batteries, such as used for vehicle traction, is more difficult to manage than small cells and batteries.
  - Use environments can be challenging (temperature, vibration, etc.)
- Safety is a systems issue, with many inputs and factors.
  - "Safe" cells and batteries can be unsafe in applications because of poor engineering implementation or incomplete understanding of system interactions.
- Standardized tests are crucial to obtain a fair comparison of different technologies and to gauge improvements.
  - Outcome of safety and abuse tolerance tests is STRONGLY INFLUENCED by experimental conditions.
  - Standardized tests can remove most to the variability.



### Goal of Safety and Abuse Tolerance Testing

 Characterize the battery response to undesirable abusive conditions also termed "off-normal" conditions or environments that may arise as a result of:



- device or system defects,
- operator negligence,
- accidents,
- poorly informed or trained users or mechanics,
- failure of specific battery control & support hardware, or
- transportation/handling incidents or accidents.



#### Comparison of Abuse Testing to Field Failure

- Abuse Test Failure can be systematically investigated.
  - Mechanical
    - crush, nail penetration.
  - Electrical
    - short circuit, overcharge.
  - Thermal
    - thermal ramp, simulated fire.
- Field Failure is Unpredictable
  - Manufacturing defects
    - Loose connection, separator damage, foreign debris.
    - Failure may only occur in aged, used cells.
    - May develop into an internal short circuit.
  - 12/19/2011• Results in overheating and cell failure. BatterySafetyTests\_Doughty.ppt





SNC-Lavalin Gulf Contractors Safety Alert, June 2008



#### Impact on Transportation Industry

#### Incidents of cell field failure from manufacturing defects are low – cell failures rates are approx. 1 in 5 to 10 million or less, but...

- The numbers of cells used potential in the automotive industry (PHEVs and EVs) is huge (billions).
- There are 250 million cars on the road in the USA.
- PHEV and EV battery packs are large (15 to 56 kWh)

#### **Example: Tesla Roadster**

- 56 kWh lithium ion battery pack .
  (~6800 Li lon 18650 cells).
- 1,200 Roadsters sold (July 2010)
  → 8.16 M cells!!



www.teslamotors.com and www.edmonds.com


How should we scale failure rates observed in small cells – per cell, per electrode area, per length of electrodes?



#### **Types of Abuse Testing**

- Mechanical Abuse
  - Mechanical Shock Test
  - Vibration
  - Drop Test
  - Penetration
  - Immersion
  - Crush
- Thermal Abuse
  - Simulated fuel fire
  - Thermal Stability
  - Accelerating Rate Calorimetry
  - Overheat/Thermal Runaway

- Electrical Abuse
  - Short Circuit
  - Overcharge
  - Overdischarge



#### Battery Safety Standards in Revision or Development By Many Organizations

**SAE**International











12/19/2011

- SAE J2464 published in Nov. 2009 "EV & HEV Rechargeable Energy Storage System (RESS) Safety and Abuse Testing Procedure".
- SAE has published J2929, "*Electric and Hybrid Vehicle Propulsion Battery System Safety Standard*", a pass/fail standard for battery packs in Feb. 2011.
- IEEE 1625 published in October 2008 "Standard for Rechargeable Batteries for Multi-Cell Mobile Computing Devices".
- IEEE 1725 published in March 2006 "IEEE Standard for Rechargeable Batteries for Cellular Telephones" and is under revision again.
- IEC 62660-02 "Secondary Batteries For The Propulsion of Electric Road Vehicles" is under development.
- ISO /CD 12405-2 "*Electrically Propelled Road Vehicles Test Specification For Lithium-ion Traction Battery Packs And Systems*" is under development.

UL 2580 "*Batteries For Use In Electrical Vehicles*" is under development.

- VDA (Europe) published "Test Specification For Li-ion Battery Systems For Hybrid Electric Vehicles" in March, 2007
- JARI (Japan Automobile Research Institute) is developing standards. BatterySafetyTests\_Doughty.ppt 8



# Approaches to Test Method Development

• Characterization Tests provide valuable

data and information

- in early stage of development and
- as input to Risk Management Analysis.
  - See "Battery Safety and Hazards Risk Mitigation" formalism developed for USABC
    - http://www.uscar.org/guest/article\_view.php?articles\_id=86
  - Approach is used by SAE, IEC and ISO.
- **Pass/Fail Tests** are appropriate for mature technology and for shipping standards.
  - Approach used by NHTSA, UN, UL, ANSI and IEEE.
  - SAE has initiated development of a Pass/Fail standard for vehicle batteries.

#### Test Methods And Conditions -Comparison Between Standards

- Each test method tries to develop tests that are specific to the particular use environment.
  - UN shipping tests requires short circuit on cycled cells.
  - IEEE laptop computer batteries requires float charge test.
  - SAE Vehicle Battery Test require monitoring of hazardous gas.
- Some standards are give design guidance (IEEE and UL) and others have test definitions.
- Some similarities exist.
  - Sometimes identical test conditions
    - High altitude test exposure.
  - Standards may cross-reference other standards.

# **Status of Test Harmonization**

- My judgment is "fair to poor".
  - Each organization seems to want to do the tests in a different manner.
  - Little incentive to reach agreement on harmonized wording, except for a few organizations that have prior agreements – e.g., UL and IEC.
- The following slides give **overview of key element in several standards**, focusing on the abuse test standards for Automotive Traction Batteries.



#### Comparison Table #1 Electrical Abuse Tests

	Cell &	Cell & Pack Testing						
	Pack	Automotive Applications						
Test Title	UN Section 38 Shipping	SAE J2464 2009 HEV and EV Battery Abuse Tests	SAE J2929 EV and HEV Battery Safety Standard - Li Cells	IEC 62660-2 Li cells for EVs- Part 2: abuse testing	ISO/CD 12405 Electrically propelled road vehicles	UL 2580 "Batteries for Use in Electric Vehicles"	Korea MVSS 18-3 "Driving Battery Safety Test"	India AIS-048 Battery Operated Veh. - Safety Requirements
External Short				testing				-
Circuit	Х	X	X	X	X	X	X	X
Overcharge	X	X	Х	X	Х	Х	Х	X
Overcharge Protection Evaluation						x		
Forced Discharge (Over- discharge)	x	x	X	x	x		X	
Overdischarge Protection Evaluation						x		

- There is universal acceptance of short circuit and overcharge, but tests are done differently.
- Increasing emphasis on tests of quality/function of protection circuitry.



#### Comparison Table #2 Mechanical Abuse Tests

	Cell &	Cell & Pack Testing						
	Pack	Automotive Applications						
Test Title	UN Section 38	SAE J2464 2009 HEV and EV Battery	SAE J2929 EV and HEV Battery Safety Standard - Li	IEC 62660-2 Li cells for EVs- Part 2: abuse	ISO/CD 12405 Electrically propelled	UL 2580 "Batteries for Use in Electric	Korea MVSS 18-3 "Driving Battery Safety	India AIS-048 Battery Operated Veh. - Safety
	Shipping	Abuse Tests	Cells	testing	road vehicles	Vehicles"	Test"	Requirements
Altitude	Х							
Vibration	Х		Х	X	Х	X		Х
Drop Test		Х	Х			X	Х	
Mechanical Shock	х	х	X	X	Х	х		х
Impact	Х							
Crush		Х	Х	X		X		
Nail Penetration		X						Х
Roll-Over		Х				X		Х
Immersion		Х	Х			Х	Х	
Humidity Exposure (Dowing)			х		x			
(Dewing)	<u> </u>		Λ		Λ			

- Greater variety of tests.
- None of the tests have universal acceptance.
- Often the tests are done differently.



#### Comparison Table #3 Thermal Abuse Tests

	Cell & Cell & Pack Testing								
	Pack	Automotive Applications							
		SAE J2464	SAE J2929 EV	IEC 62660-2	ISO/CD	UL 2580	Korea MVSS 18-3	India AIS-048	
Test Title	UN	2009 HEV	and HEV	Li cells for	12405	<b>"Batteries for</b>	"Driving	Battery	
	Section	and EV	Battery Safety	EVs- Part 2:	Electrically	Use in	Battery	Operated Veh	
	38	Battery	Standard - Li	abuse	propelled	Electric	Safety	- Safety	
		Abuse Tests	Cells		road vehicles		Test"	_	
	Shipping	Abuse lests	Cells	testing	road venicies	venicies	Test	Requirements	
Temp. Cycling (Thermal Shock)	х	x	x	x	x	x			
High Temperature		x		x					
High Temp. Storage							х		
High Rate Discharge w/o Cooling		x	x						
Open Flame Test (Fuel Fire or "Projectile")		x	x			x	x		
Cycling w/o Thermal Management		x				x			
Hazardous Substance Monitoring		x				x			
Separator Shutdown		x				^			
Fault Analysis			x			x			
Propagation Resistance		x				х			



#### There is No Agreement on Hazard Severity Score

The relative importance of fire/flame and venting is viewed differently.

Hazard	EUCAR	SAE J2464	IEC	
Level	Description	Description	Description	
0	No effect	No effect	No effect	
	Passive protection	Passive protection		
1	activated	activated	Deformation	
2	Defect/Damage	Defect/Damage	Venting	
	Leakage (A mass	Minor Leakage/		
3	< 50%)	Venting	Leakage	
	Venting ( $\Delta$ mass $\geq$	Major Leakage/		
4	50%)	Venting	Smoking	
5	Fire or Flame	Rupture	Rupture	
6	Rupture	Fire or Flame	Fire	
7	Explosion	Explosion	Explosion	



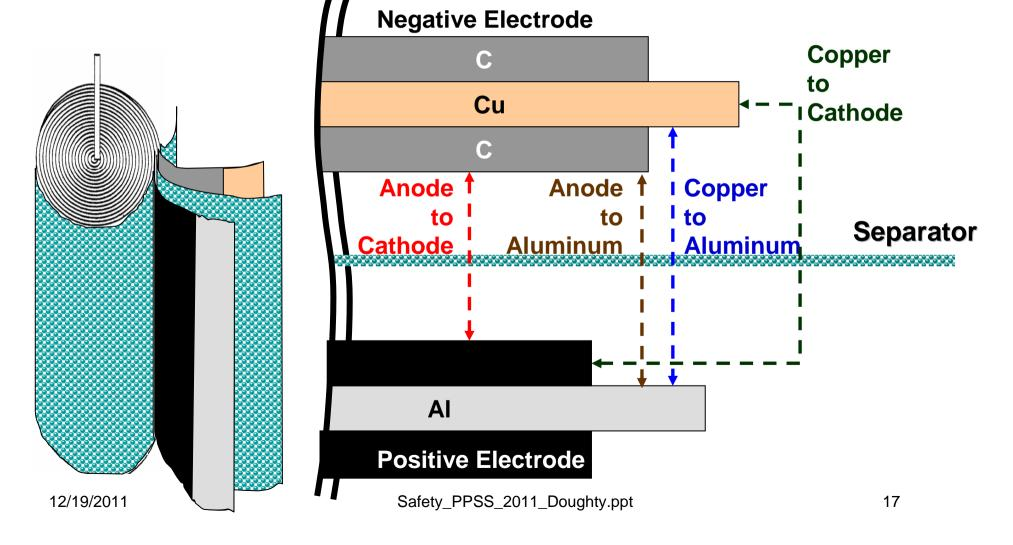
### What are Important Issues and Current Topics?

- Internal short circuit tests.
  - Several organizations are trying to develop propagation tests:
    - JARI
    - UL
    - NASA
    - Motorola, etc.
- Propagation tests.
  - Only SAE J2464 (EV & HEV Abuse Tests) and UL 2580



### Sources of Internal Short Circuit Test Variability

#### There are 4 kinds of Internal Short Circuit Conditions





### Internal Short Circuit Tests under Development

- No test has gained acceptance of many industry or test organizations.
  - UL Blunt Nail Crush (BNC)
    - Crush the cell with a Blunt Nail until detection of 100 mV open circuit voltage(OCV) drop.
      - PRO: Method does not require a lot of special sample preparation.
      - CON: Short Mechanism depends on how blunt nail interacts with internal construction.
  - NASA Blunt Nail method.
    - Some similarities to UL BNC test.
      - Pass/Fail depends on vibration tests after BNC.



# Internal Short Circuit Tests under Development

- Japanese JIS C8714 method: Forced Internal Short-Circuit Test
  - Disassemble charged cell, insert L-shape nickel metal particle, reassemble cell and test.
    - PRO: Can control location of internal short circuit.
    - CON: Does not apply to polymer cells and is unsafe for large format cells.
      - » Requires special equipment and cell preparation facilities. Difficult to perform.

- Saft - Internal Heater Wire

- Heater wire inserted into cell. Apply current (external power supply), separator melts & short circuit ensues.
  - PRO: Can control location of internal short circuit.
  - CON: Heating too diffuse behaves like internal thermal ramp test.



### Internal Short Circuit Tests under Development

- SNL thermal trigger w/low temp melting alloy
  - incorporate low melting temperature (~65℃) alloy particles during cell winding.
    - PRO: Can produce internal short circuit in 18650.
    - CON: elevated temperature required & result depends on cell geometry (cylindrical vs. prismatic).
- Motorola/Oak Ridge Nat's Lab pressure test
  - Two spheres are placed on opposite sides of prismatic cell and press on cell.
    - PRO: can cause internal short circuit in internal winding layers.
    - CON: can't be used on cylindrical cells.

## My Opinion on Internal Short Circuit Tests

- Useful in the development of more abuse tolerant cells.
  - Cell manufacturer should try to perform internal short circuit test to reduce severity of response.
- Challenges need to be overcome before it is suitable for safety & abuse test standards.
  - Must be relevant to production cells.
  - Can't be used on all cells.
  - Irreproducible results & difficult to control.
    - Spiral vs. planar geometry; cell construction variables.
  - Safety Issues of performing the test.
  - Blunt Nail deforms the battery case.
    - Compromises cell integrity.



# How Can Tests for Internal Short Circuit be Addressed?

- Internal short circuit outcome may be benign but also may trigger thermal runaway.
  - Very low probability event failure rate estimated to be 1 in 5-10 million cells.
  - Worst outcome (cell level) is one cell vents and burns.
- In advance, we don't know when or if thermal runaway of a cell will occur
  - This type of failure cannot be predicted or screened by cell acceptance testing methods in use today.
  - Difficult to reproduce in lab setting.
    - Several organizations are working to develop internal short circuit screening tests.



# The Goal is to Confine the Damage to One Cell

- Failure of one cell should be contained by battery pack.
- Failure of one cell cannot cause destruction of entire battery pack.
- Propagation test is the only way to evaluate this possible outcome.

- Packs have successfully passed this test.

 Particularly important for large format applications like vehicles and stationary applications.


## Failure Propagation is a Real Phenomenon

- Observed in field.
  - Laptop failures in 2006 included several explosions from a single laptop, separated by several minutes, until the entire battery pack was consumed.
- Experimentally observed in test labs.
- Has been modeled using Accelerating Rate Calorimetry (ARC) data as well as convective, conductive and radiative heat transfer.
  - Spotnitz, Doughty et al., Journal of Power Sources 163 (2007) 1080–1086 BatterySafetyTests\_Doughty.ppt



# Example of Propagation of Cell Failure

Video of Lithium ion rechargeable batteries module. Pack failure during short circuit. Propagation mechanism observed in other configurations and with other chemistries.



Thanks to C. Orendorff, SNL, for supplying the video.

BatterySafetyTests\_Doughty.ppt

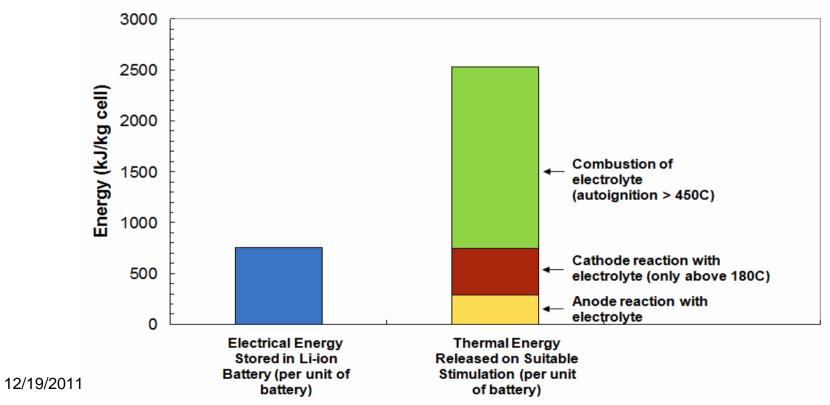


#### Definition of "Propagation Resistance" in SAE J2464

- The Propagation Resistance test evaluates the ability of a test article to withstand a single cell thermal runaway event.
  - The RESS is heated to the maximum operating temp.
  - One cell within the RESS is driven to thermal runaway
    - Can be heated *in-situ* in less than 5 minutes to a temperature of 400℃ or overcharged.
    - Repeated using cells in other locations.
  - Module or pack is observed to determine the extent of failure propagation to adjacent cells in the RESS.
- Propagation has not been included in SAE J2929.
- Propagation has been included in UL 2580 and is in consideration for ISO 62619 (Li Rechargeable for Industrial (Stationary) application - DRAFT)

# What is Completely Missing from Safety Standards?

- Flammability test for electrolytes.
- When the electrolyte burns, it releases 2x to 3x the amount of stored electric energy, making a bad situation worse.



27

#### Summary

- Battery safety is of central importance to the industry.
  - Batteries have good safety record, but it can get better.
  - The proliferation of battery powered devices and battery powered vehicles adds urgency to this effort.
  - The safety of high energy and large format batteries is more difficult to manage.
- Abuse tolerance test standards have key role in evaluating the safety of batteries.
  - Test procedures have matured and give reliable results.
- Many organizations worldwide are developing standards. Harmonization should be higher priority.
  - Characterization Tests and Pass/Fail Tests are available.
  - Several organizations are developing standards for EV/PHEV applications.



#### Acknowledgements

- Organizers of the Li lon Security Seminar for invitation to address this Conference.
- SAE Team Members who dedicated their time and energy to improving J2464.
- Former Colleagues at Sandia National Labs.
- US DOE EERE Office of Vehicle Technologies and USABC for focusing on Battery Safety and supporting the development of test methods for over 12 years.

#### Thank You.